

How To Draw Faces

Design Entrance Questions




Why practice Faces?

A base for successful compositions + Directly asked questions!



RULE – 1) Draw an oval, 2) Divide oval into 3 equal parts



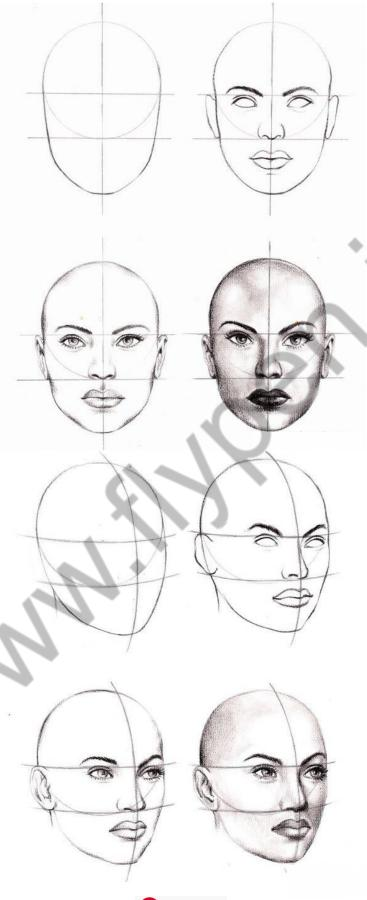











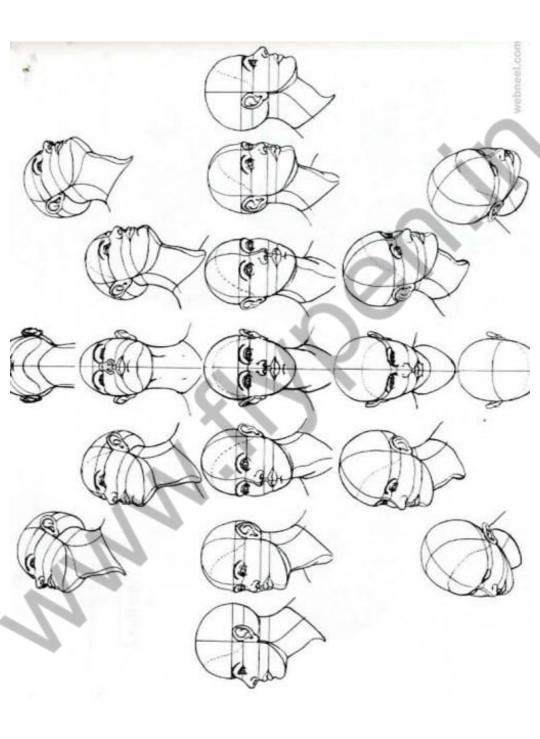










All major possible angles









A must practice set





Flypen

Adding slight expressions



A portrait that got 27 lakh views

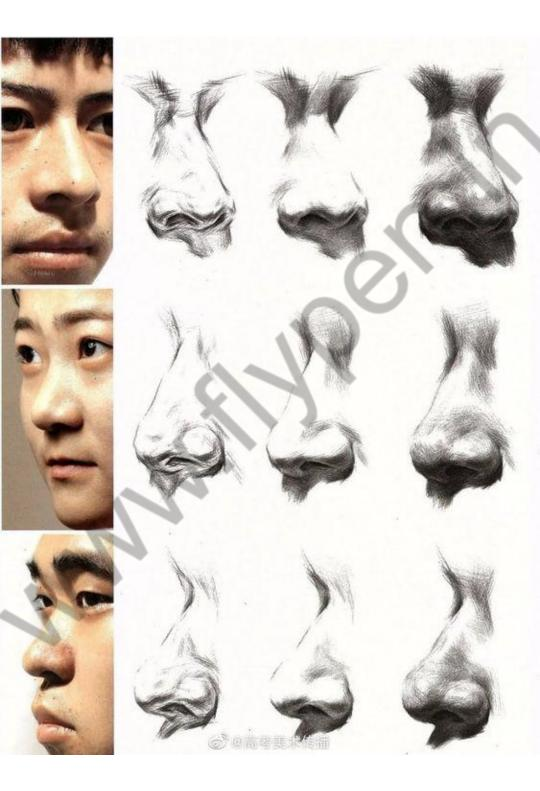




Rule 2 - Must practice details!



Remember- 70% of communication is non-verbal


















♥ Flypen



♥ Flypen

Few questions that were asked previously.



Q1. Draw the facial expression of a 12 yr old Kid blowing Birthday candle (30 marks)

Answer - Reference





Q2. Draw a 40 year old man washing hands on a sink. (30 marks)

Answer - Reference 1





Q3. Draw a kid playing near her/his mother who is cooking. Scene is of a Indian village hut . (30 marks)

Reference 1 -



Q3. Draw a kid playing near her/his mother who is cooking. Scene is of a Indian village hut . (30 marks)





Q4. Draw a fish vendor selling fish in a local fish market. (30 marks)





Some Expected Questions and References!













BIG

Some Expected Questions and References!







Thank you

