

How To Draw Animals

Design Entrance Questions

How To Draw Animals

How to draw animals : Visiting the zoo and dog farms are always fun for little children. Teach them to draw animals with these fantastic tips on how to draw animals. In this post you can learn animal drawing of a little mouse. Now let us learn to draw a cute little mouse. The things that you require for animal drawings are erasers, pencils, papers, colour pencils or crayons and a ruler(It helps keep the lines and proportions consistent. While starting to draw use light sketching, once you are satisfied with result you can make them more prominent. We included some how to draw animals images and anatomy drawings below.



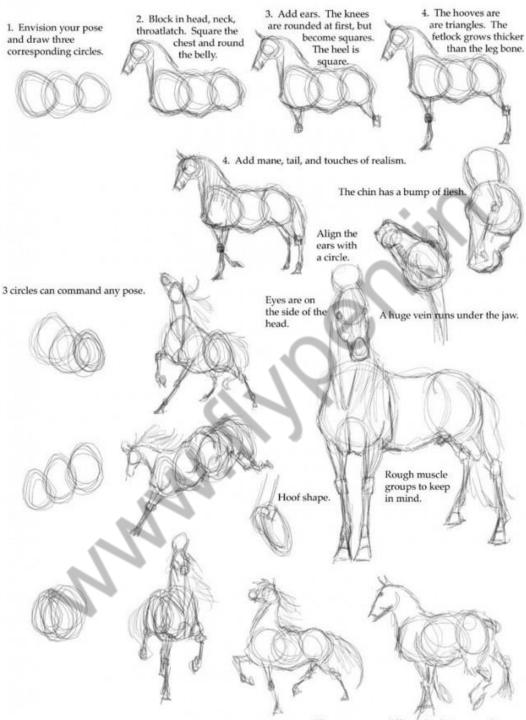
Some Images for practice!

NNN''''









There are many different body types and breeds, but the 3 circle concept still stands.

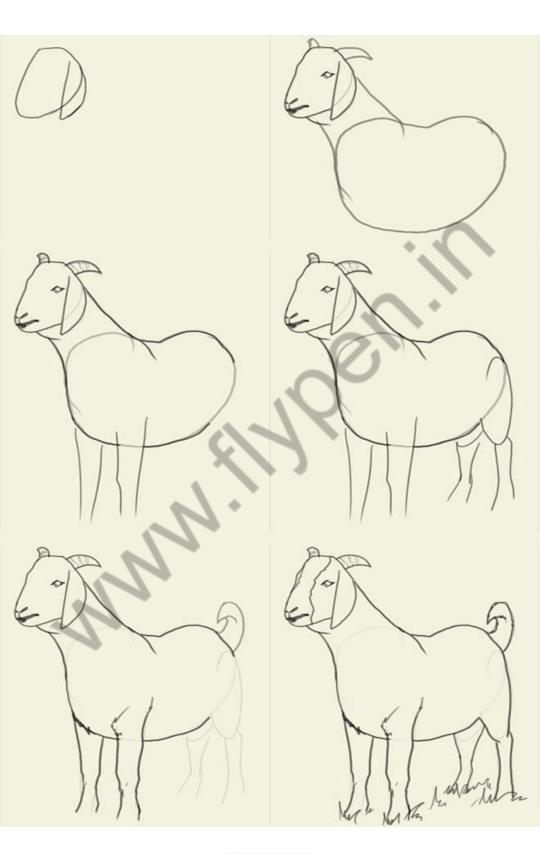




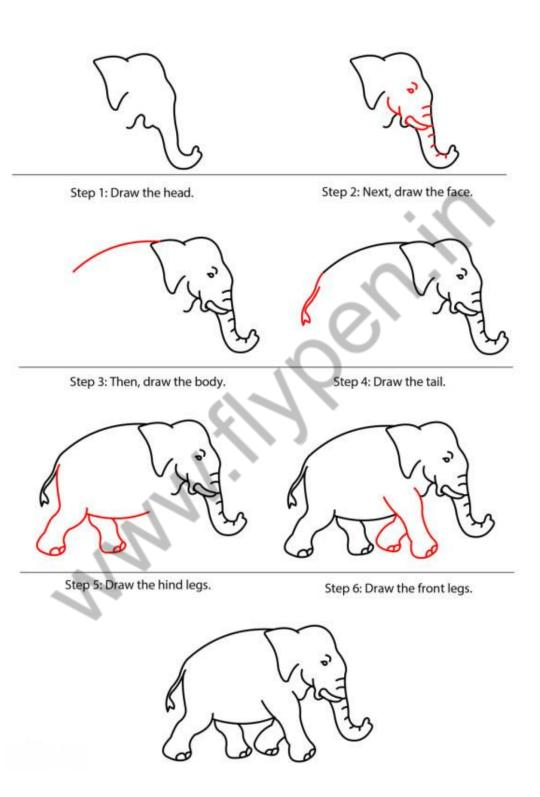


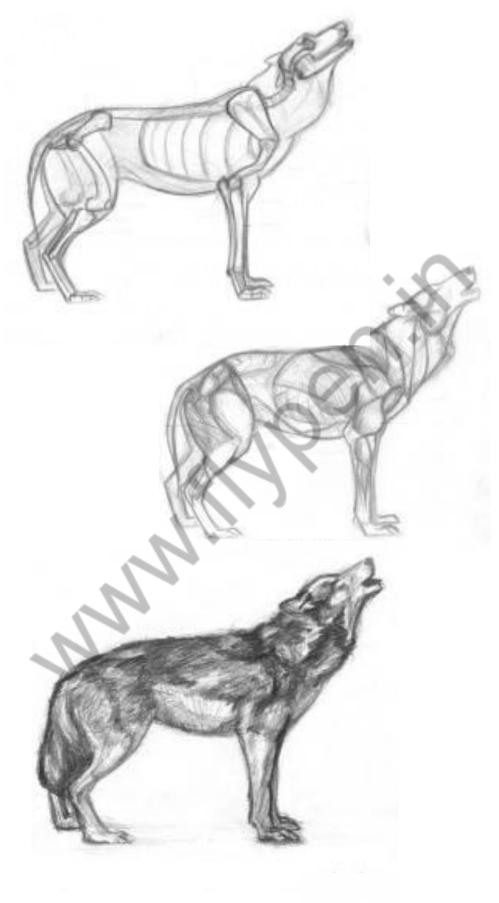


















Choose unique and aesthetically strong creatures!

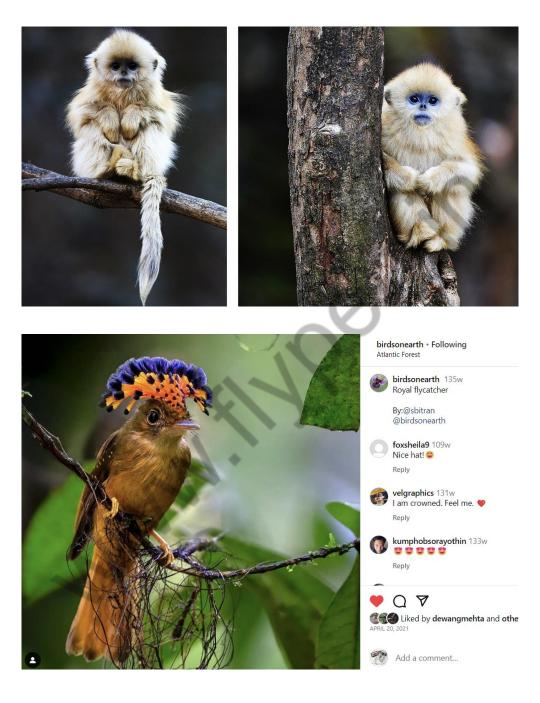




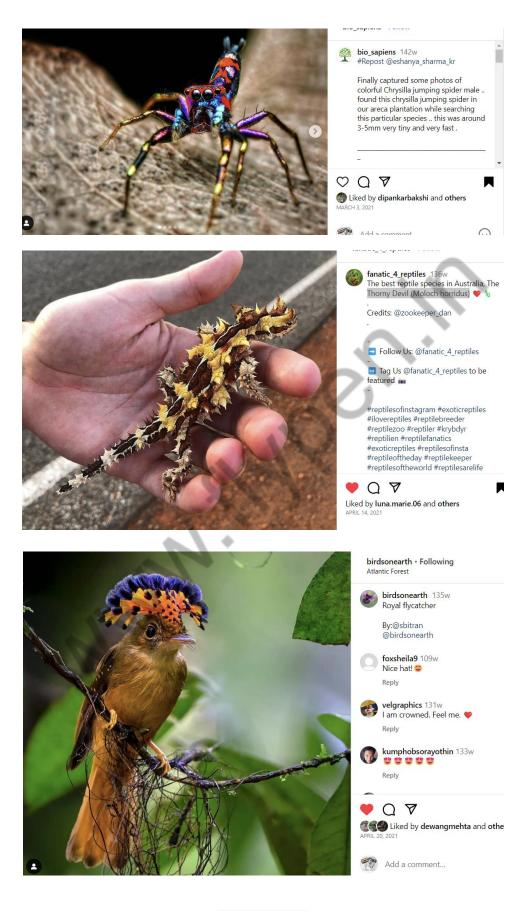
Some inspirations






















Some portfolio works!






















Few questions that were asked previously.



Q1. Draw yourself with your favourite animal. Depict 3 reasons to show why it is your favourite animal. (30 marks)





Answer – a) Ability to Sniff (helps to find objects) b) Playfulness and c) Obedience



Q1. Draw a camel to be taken to a trade fair, Marks will be provided for designing it's details like it's garments and accessories. (30 marks)













Q3. Draw and render a detailed house aquarium. (30 marks)

Answer – Reference 1







Q1. Draw an elephant to be taken to a trade fair, Marks will be provided for designing it's details like it's garments & accessories. (30 marks)

Answer –



Thank you

